





# Early Head Start Program

Annual Report 2022



#### **Dignity Health – California Hospital Medical Center**



California Hospital Medical Center (CHMC), a non-profit community teaching hospital, has been serving the needs of central, south, and downtown Los Angeles since 1887. As one of our city's major birthing centers, CHMC has long been considered a center of excellence in its work with pregnant women, infants and children.

In 1997, CHMC established our Early Head Start program, in collaboration with the University of California, Los Angeles. Located within the Hope Street Margolis Family Center and adjacent to the hospital campus, Early Head Start is a core component of CHMC's population health work.

Early Head Start provides a continuum of early care and education, health and nutrition, mental health, disabilities, and family services that support young children and their families.

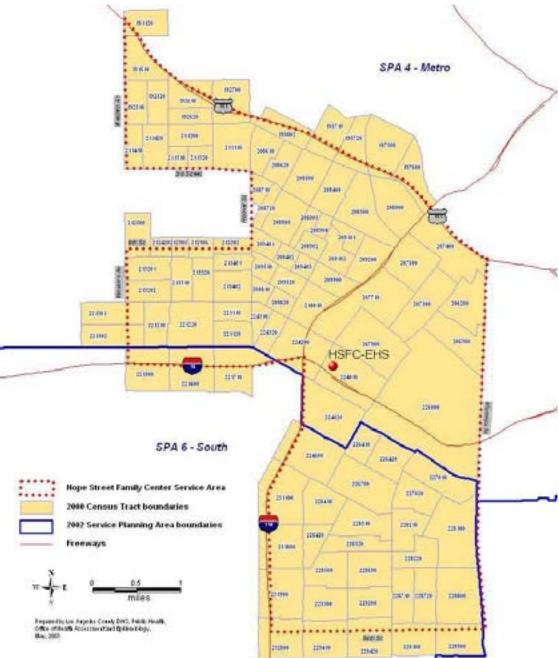
"Health is more than not being sick; it is well-being in mind, body, and community"

#### The goals of Early Head Start are to:

- Enhance the capacity of parents and families to nurture and care for their children.
- · Promote children's overall health, development, school readiness, and academic achievement.
- Strengthen existing service delivery networks and foster community partnerships, by developing services that are accessible and responsive to the community we serve.

#### **Service Area**

California Hospital Medical Center Early Head Start Program





The EHS geographic area is roughly bounded on the north by the 101 Freeway; on the east by Alameda Street; on the south by 54th Street; and on the west by the 110 Freeway to the 10 Freeway to Western Ave. to 9th St. to Hoover St. to 3rd St. and to Western Ave.

2 Annual Report 2022

#### **Community Needs Assessment**

Indicator	EHS Service Area	Los Angeles County				
Income/Poverty						
Households with annual incomes under \$15,000	23%	12%				
Median household Income	\$23,014	\$61,015				
Families with children 0-5 years living in poverty	45%	22%				
Children eligible for EHS services	11,558					
Educational Attainment						
Adults with less than a high school degree	54%	40%				
Ethnicity/Language: Households Below Poverty						
Ethnicity: Latino	71%	61%				
Home Language: Spanish	65%	51%				
Health/Prenatal Care						
Low Birth Weight Infants	8%	7%				
Prenatal Care in First Trimester	79%	83%				
Infant Death Rate (per 1,000 live births)	5.35	4.0				
Childhood Disabilities						
Children with identified disabilities, 0-5 years	983					
Childcare						
Shortfall of spaces for children 0-3	3,075					

Community Needs Assessment 2020

## **EHS Program Overview**

Our EHS program provides full-year home-based, center-based, family childcare, and locally designed option services for 329 low-income pregnant women and families with young children, 0-3 years of age.

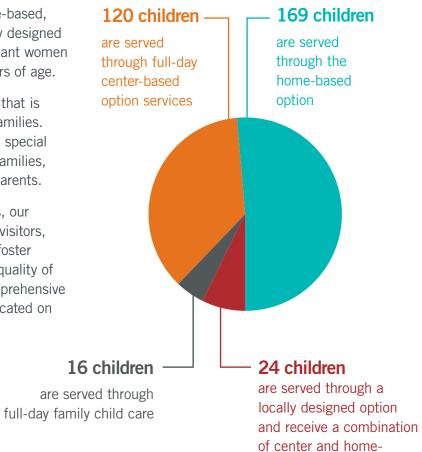
We offer a continuum of program options that is responsive to the varied needs of young families. Enrollment priorities include children with special needs, children in foster care, homeless families, teen parents, and non-English speaking parents.

Working in close partnership with families, our multidisciplinary team of teachers, home visitors, nurses, social workers and psychologists foster children's development and enhance the quality of life for families, ensuring access to a comprehensive network of services, many of which are located on or adjacent to the CHMC campus.

## **EHS Program Enrollment & Attendance**



#### **Early Head Start Program Options**





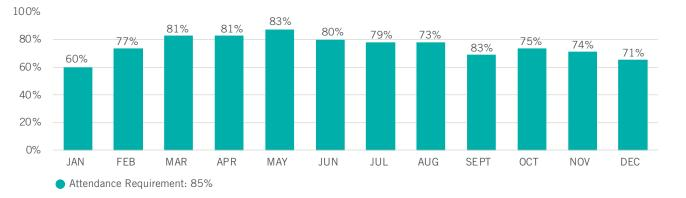
based services

#### **EHS Program Enrollment & Attendance**

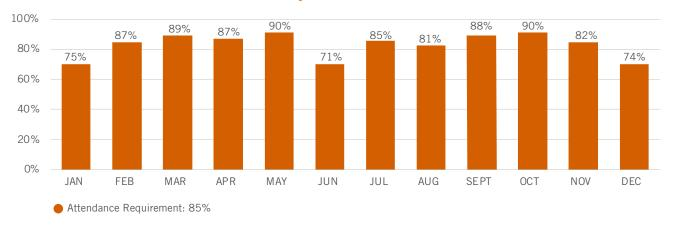


**2022 Enrollment** 

2022 Center-Based Attendance



#### 2022 Family Childcare Attendance



#### **Health and Special Needs Services**

EHS provided services for children with a variety of special needs, including:

- · Speech and language impairment
- Global developmental delay
- Specific learning disabilities
- Autism
- Health-related concerns
- Hearing and vision impairments
- Traumatic brain injury

99%

## 95%

Children up-to-date

primary healthcare

on a schedule of

prevention and

Children and pregnant women with an ongoing source of continuous and accessible health care and insurance

95%

Children with up-to-date preventative oral health care 100% Pregnant women

receiving prenatal health care

6 Annual Report 2022



## 18.4%

of children served in 2022 had special needs, nearly double the 10% requirement

95%

Children with up-to-date immunizations

## 28%

Children diagnosed with a chronic health condition

## 100%

Children who received or are receiving medical treatment for identified conditions

7

## **School Readiness**

## **Parent Involvement Opportunities**

#### Goals

- Children will learn about themselves and their feelings
- Children will learn about others
- Children will learn about communicating
- Children will acquire thinking skills
- Children will learn about moving and doing

#### Our Philosophy

School readiness is rooted in the interactions and relationships that young children have with their caregivers and early environments.

#### Our Approach

We provide a continuum of health, mental health, family support, and early childhood education services that enriches children's environments, promotes early development, and supports parents in their role as their child's first teacher.

	Responding Early	Responding Later	Exploring Early	Exploring Middle	Exploring Later	
Approach to Learning Self-Regulation Older Infants: 84% Older Toddlers: 83%				•		
Social and Emotional Development Older Infants: 84% Older Toddlers: 77%	_					
Language and Literacy Development Older Infants: 77% Older Toddlers: 68%				•		
Cognitive Development Older Infants: 84% Older Toddlers: 73%	_			-•		

**1** Volunteering within the EHS program and California Hospital Medical Center 2 Family Literacy Classes **3** Socialization and Play Groups **4** Educational Workshops and Classes **5** Healthy Lifestyle Activities: Yoga and Cooking Classes **6** Health, Self Assessment, and Community Assessment Committees **7** Parent Committee and Policy Council



Children's development is assessed on a quarterly basis throughout the year. Desired Results Developmental Profile (2015) quarterly mean domain subscale scores reflect age-appropriate developmental growth for children in all age groups.

8 Annual Report 2022



## Parent Voices

"The program has been a big help to my children's development. As parents, we learn along with our children."

"My child has learned so much and has become independent. I know he's in good hands and I know he is safe. This allows me to work and have peace of mind."

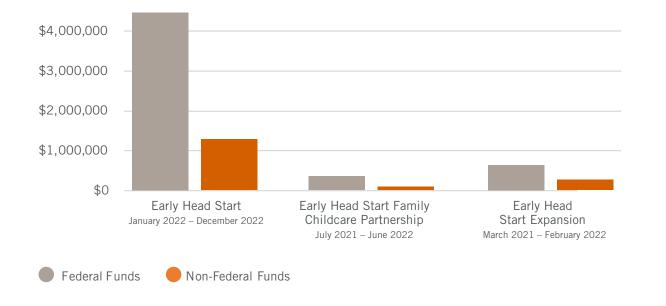
"We, as parents, feel supported. Hope Street has helped me become more involved in my child's learning and education."

"I'm extremely thankful for the opportunities this program has provided my family. It's helped our development in many ways."

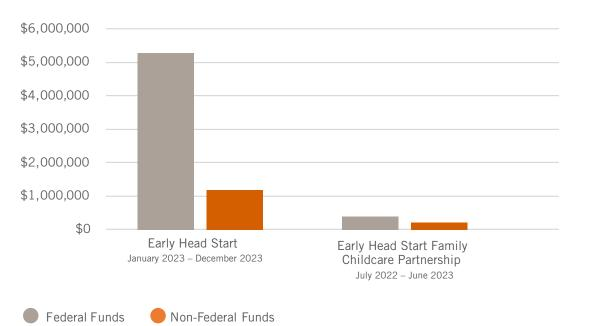
"I wish that every parent could have the opportunity to become part of this program. It's given me confidence."

"My child's language skills have improved and he has learned to socialize with other children."

## **EHS End of Year Financials**



## **EHS FY2023 Budget Projections**



#### Non-Federal Sources

- California Department of Social Services (CCTR & FCCHEN)
- The Atlas Family Foundation
- Carl & Roberta Deutsch Foundation

10 Annual Report 2022

## **Audits & Reviews**

#### June 2019

California Department of Education, Child Development Division Contract Monitoring Review – No findings

Administration for



#### February 2021

Children and Families Focus Area Two Monitoring Review – No findings

#### April 2021

California Department of Education, Child and Adult Care Food Program Contract Monitoring Review – No findings





